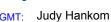


## MONTHLY MEMBERSHIP PROGRESS REPORT

## District 27 E2

Results as of: 10/31/2014

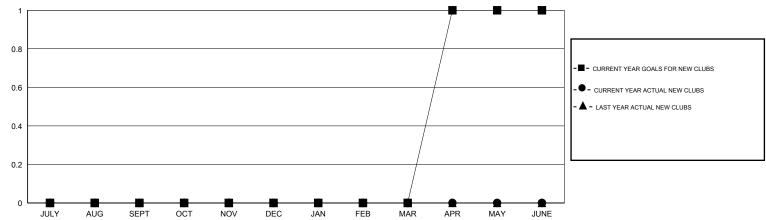


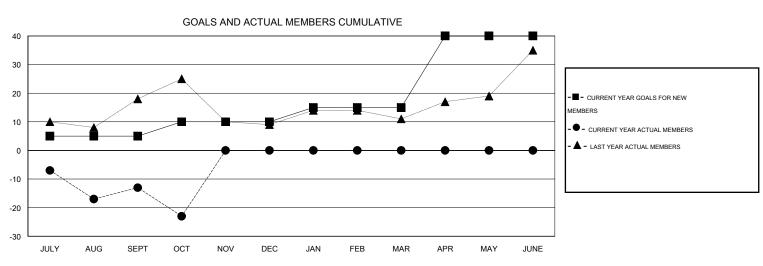
## LOCATION WISCONSIN

 $\mathsf{GMT}\;\mathsf{CA}\;1$ 

		Clubs			Members					
	RESUI	LTS FOR 2014-2015	i		RESULTS FOR 2014-2015					
QUARTER	NEW CLUB GOAL	NEW CLUBS	DROPPED CLUBS	NET GAIN/LOSS	QUARTER	NEW MEMBER GOAL	CHARTER AND NEW MEMBERS ADDED	DROPPED MEMBERS	NET GAIN/LOSS	
JULY/AUG/SEPT	0	0	0	0	JULY/AUG/SEPT	5 5	31 11	44 21	-13 -10	
OCT/NOV/DEC  JAN/FEB/MAR  APR/MAY/JUNE	0	0	0	0	OCT/NOV/DEC  JAN/FEB/MAR  APR/MAY/JUNE	5 5 25	0	0	0	

## GOALS AND ACTUAL NEW CLUBS CUMULATIVE





DROPPED CLUBS: 0		17 CLUBS OF 48 ADDED 1 OR MORE NEW MEMBERS	GENDER DISTRIBUTION  MALE 1,458 (81.00%)		
DROPPED MEMBERS			FEMALE	342 (19.00%)	
DECEASED  CLUB CANCELLED  OTHER	5 0 60	CLICK HERE FOR HEALTH ASSESSMENT DATA	FAMILY UNIT MEMBERS HEAD OF HOUSEHOLD		230 115
TOTAL	65		NON-HEAD OF HOUSEHOLD		